Yale University EliScholar - A Digital Platform for Scholarly Publishing at Yale

Yale Day of Data Day of Data 2015

Network Analysis of the Sardex Community Currency

Georgios Iosifidis

Department of Electrical Engineering, and YINS, Yale University, georgios.iosifidis@yale.edu

Yanick Charette

Department of Sociology, and YINS, Yale University, yanick.charette@yale.edu

Giuseppe Littera

Sardex.net, Italy, Giuseppe.littera@sardex.net

Leandros Tassiulas

Department of Electrical Engineering, and YINS, Yale University, leandros.tassiulas@yale.edu

Nicholas Christakis

Department of Sociology, Department of Ecology and Evolutionary Biology, Department of Biomedical Engineering, Department of Medicine, and YINS, Yale University, nicholas.christakis@yale.edu

Follow this and additional works at: http://elischolar.library.yale.edu/dayofdata




🍑 Part of the <u>Digital Communications and Networking Commons</u>, and the <u>Other Economics</u>

Commons

Georgios Iosifidis, Yanick Charette, Giuseppe Littera, Leandros Tassiulas, and Nicholas Christakis, "Network Analysis of the Sardex Community Currency" (September 23, 2015). Yale Day of Data. Paper 4. http://elischolar.library.yale.edu/dayofdata/2015/Posters/4

This Event is brought to you for free and open access by EliScholar - A Digital Platform for Scholarly Publishing at Yale. It has been accepted for inclusion in Yale Day of Data by an authorized administrator of EliScholar - A Digital Platform for Scholarly Publishing at Yale. For more information, please contact elischolar@yale.edu.



Network Analysis of the Sardex Community Currency

George Iosifidis, Yanick Charette, *Giuseppe Littera, Leandros Tassiulas, Nicholas Christakis

Yale Institute for Network Science, YINS, *Sardex.net, Sardinia, Italy



Abstract

We present a transaction dataset and preliminary analysis results about Sardex, a complementary currency (CC) in Sardinia, Italy. Sardex is currently considered one of the most successful CCs in Europe, as it grows continuously in terms of transactions' volume and membership, and has been already replicated in 8 other regions in Italy. We model Sardex as a transaction network and study its basic properties.

Authors

George Iosifidis is a post-doc associate at YINS and Dep. of Electrical Engineering. Yanick Charette is a post-doc associate at YINS and Dep. of Sociology. Giuseppe Littera is the co-founder of Sardex. Leandros Tassiulas is the John C. Malone Professor of Electrical Engineering at Yale University and YINS. Nicholas A. Christakis is the Sol Goldman Family Professor of Social and Natural Science, and the co-director of YINS, Yale University.

References

- 1. Sardex "Circuito di Credito Commerciale Sardex", http://www.sardex.net
- 2. G. Littera, L. Sartori, D. Paolo, P. Antoniadis, "From an Idea to a Scalable Working Model: Merging Economic Benefits with Social Values in Sardex", in Inaugural WINIR Conference, 2014, Greenwich, UK.

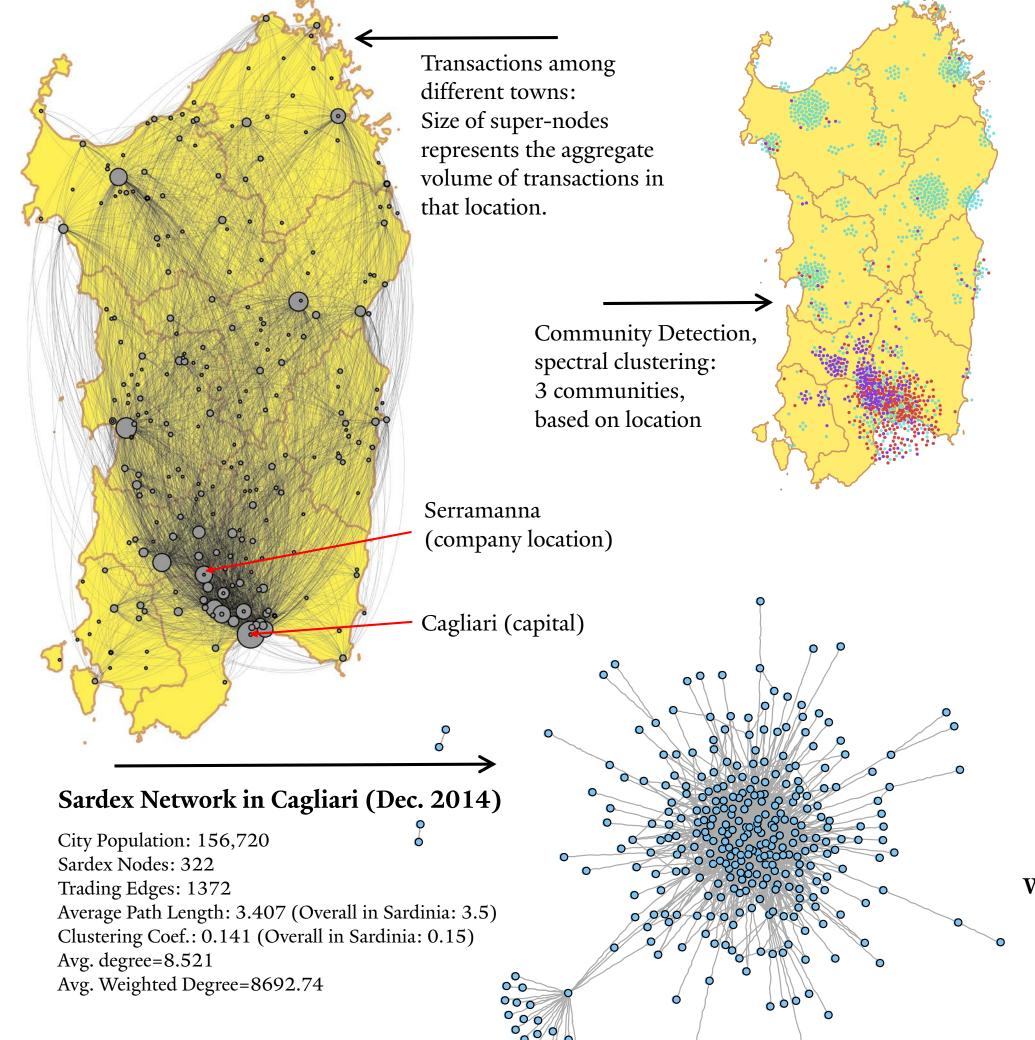
Background

Sardex is a very successful B2B/E local currency system that was established in Sardinia, Italy, in 2010 by a social innovation startup as a response to the economic recession. Its design principles draw both from typical LETS platforms and the Swiss WIR system. It is an electronic-only payment system, there is no bank, and Sardex is not exchangeable with the Euro nor it can be used outside Sardinia. By December 2014, Sardex had 2500 members, businesses and employees, that conducted 66000 transactions since January 2012, with an annual turnaround of 39 Millions of Euros.

We model Sardex as a trading network and study its properties. The 2-years transaction dataset includes additional information such as geographic location of its members, the offered products/services, and their membership duration.

Analysis

Modeling Approach: Sardex is modeled as a directed weighted graph. The nodes represent the traders and the edges the aggregate currency flow (from buyer to seller) during the time interval of interest. We study the properties of the Sardex network at December 2014, as well as the evolution of their values during this 2-year time period. We consider both the node-level properties such as the degree distribution and transaction rates, as well as the network-level properties such as the diameter of the system and its structure. Also, we explore the impact of the geography on the operation of Sardex.



Sardinia Demographics

9197 sq mi, 1.6 million population GDP/capita: 20,071

Unempl.: 8.6% (08), 14.6% (12)

Sardex Demographics

690 individuals, 1432 companies 9 Categories, 250 Subcategories 10 Provinces, 150 Cities/Towns

Sardex Properties

Network:

- 1 component, 2122 nodes, 17197 trading relationships (66000 transactions). Values increase linearly with time.
- Directed diameter is 10 and average path length is 3.66 (constant).
- Network density 0.0038 (slightly decreasing).
- Transitivity is 0.096 (approx. constant)

Nodes:

- Mean degree increases from 5.09 to 16.2
- Mean transaction rate: 1 new transaction every 7.8 days, 1 new partner every 25 days.
- Mean number of transactions per node increases from 5.9 to 33.3

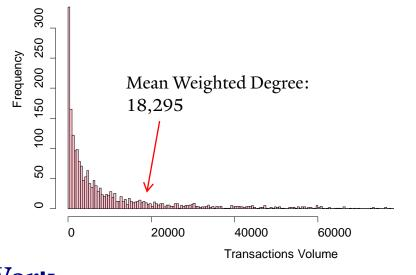
Edges

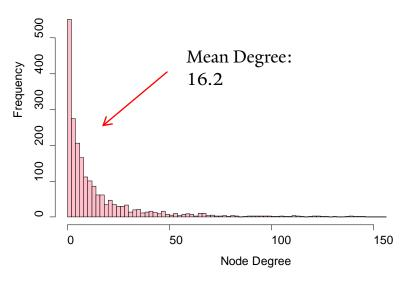
- New transactions per month: 5223 (increasing linearly)
- Average amount per transaction: 296.18 Sardex (constant)
- Average number of transactions per node increases from 5.9 to 33.3
- Average number of transactions per pair of nodes: 3.8 (incr. from 1.7)

Network Assessment

- Sardex has low average path length, similar to Random, Small-World and Scale-free networks.
- Sardex has 12 times higher clustering coefficient than random networks, and 5 times smaller than small world graphs.

Weighted Degree (Volume of Transactions), and Degree Distributions have a long tail





Conclusion & Ongoing Work

We presented the basic properties of a detailed network dataset from a complementary currency economy in Sardinia, Italy. We showed that the network is asymmetric, as it has a skewed degree and weighed degree distribution. Location plays also an important role as the community detection revealed. Our current work focuses on identifying why some nodes perform better than others, in terms of trading volumes and/or number of partnerships.

Prominent Nodes

- --10 most central nodes in Sardex based on different centrality criteria.
- -- top 20% of the nodes with the largest number of partners (highest degree) were responsible for the 67.9% of the overall trading ties (partnerships). Also, top 20% of the nodes with the highest number of transactions made the 98.38% of all transactions.